SD Series - D-Sub 90°

US91 Ultra Slim Profile

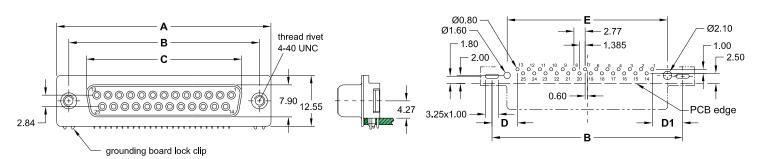
"Wave Solder" (THT) & "Pin-In-Paste" (THR) Technology

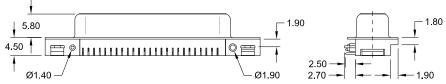




female

PCB hole layout





Please ask for availability and minimum order quantity before you consider the article for development, design in or production purposes.

Special Product.

for technical &	electrical s	specification	please of	ao to	page	72
ioi tooiiiiioai a	Olootilloal c	poomoanom	pioaco ;	gow	Page	

No. of	Dimension					
contacts	Α	В	С	D	D1	E
025	53.04 2.088	47.04 1.852	38.38 1.511	6.30 248	7.50 295	39.54 1.557

Ordering Code

for "Wave Solder" (THT) Technology

SDF - 025 - US91F - 95 / N

for "Pin-In-Paste" (THR) Technology

SDF - 025 - US91F - 95 / SN

Option:

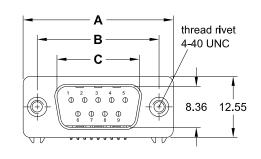
Jack Screw has to be ordered separately.

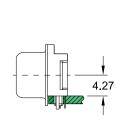
See page 70

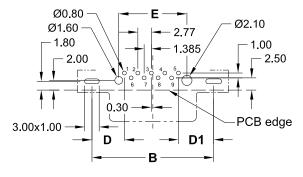
Plating: -95= tin(leadfree)/gold

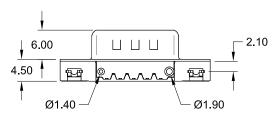
male

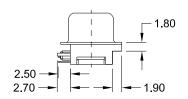
PCB hole layout











Special Product.

Please ask for availability and minimum order quantity before you consider the article for development, design in or production purposes.

for technical & electrical specification please go to page 72

No. of	Dimension					
contacts	Α	В	С	D	D1	E
009	30.81 1.213	<u>24.99</u> .984	16.92 .666	6.66 262	7.26 .286	14.00 .551

Ordering Code

for "Wave Solder" (THT) Technology

SDM - 009 - US91F - 95 / N

for "Pin-In-Paste" (THR) Technology

SDM - 009 - US91F - 95 / SN

Option:

Jack Screw has to be ordered separately.

See page 70

Plating: -95= tin(leadfree)/gold